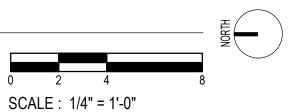


1 ELECTRICAL DEMOLITION PLAN
1/4" = 1'-0"





GENERAL NOTES:

FROM RECORD DRAWINGS. CONTRACTORS SHALL VERIFY AND DOCUMENT EXISTING CONDITIONS PRIOR TO DEMOLITION.

- COORDINATE WITH OTHER DISCIPLINES FOR COMPLETE DEMOLITION.
- RETURN LIGHT FIXTURES WHICH ARE REMOVED AND NOT REINSTALLED TO OWNER.

KEYED NOTES:


1 DEMO RECEPTACLE IF ANY. RETAIN CIRCUIT FOR NEW RECEPTACLES.


- INFORMATION REGARDING EXISTING CONDITIONS WAS TAKEN
- DISCONNECT DEVICES ON WALLS BEING DEMOLISHED. MODIFY CIRCUITS AS REQUIRED IF OTHER DEVICES ARE TO REMAIN ON THE CIRCUIT SO THAT THE DEVICES REMAIN OPERATIONAL OR REMOVE CONDUCTORS BACK TO PANELBOARD IF ALL DEVICES ARE BEING REMOVED ON A CIRCUIT, AND MARK CIRCUIT BREAKER AS SPARE. REMOVE PLENUM RATED DATA CABLING TO ABOVE NEAREST ACCESSIBLE CEILING, COIL AND TAG AS "FUTURE". REMOVE NON-PLENUM RATED DATA CABILING IN ITS ENTIRETY.
- DISCONNECT AND REMOVE ALL LIGHT FIXTURES AND LIGHTING CONTROLS IN ALL SPACES WHETHER SHOWN OR NOT. PROTECT AND RETAIN CIRCUITS FOR REUSE.



No	Date	Description
110.	Dale	Description

Stamp





1. CROMWELL ARCHITECTS ENGINEERS, INC. ALL RIGHTS RESERVED

2. THIS SHEET DESIGNED FOR COLOR PRINTING. CRITICAL INFORMATION MAY BE LOST WITH BLACK AND WHITE PRINTING.

2024-116 11-13-2024

ELECTRICAL DEMOLITION PLAN

Sheet Number -